## Survey Antenna HX-CSX601A



# HIGH PERFORMANCE MULTI-CONSTELLATION ANTENNA FOR GIS SURVEYING



#### HIGH PHASE CENTER STABILITY

The HX-CSX601A features a multi-point feeding deign to achieve greater phase center stability. It effectively improves measurement accuracy and provides better RTK solution. And HX-CSX601A has passed the international NGS certificate test.

### TRACKING IN CHALLENGING ENVIRONMENTS

The ability to receive low elevation signals with high gain and wide beam width makes HX-CSX601A an excellent choice for tracking visible satellites under challenging conditions, providing the positioning solutions with precision and reliable data. It can be widely used in agriculture tractors, unmanned vessels, also for autonomy vehicles, GIS surveying where high precision operations are needed.

### STRONG ANTI-INTERFERENCE PERFORMANCE

The antenna LNA features an excellent out-of-band rejection performance, which can suppress the electromagnetic interference, providing the stability and reliability of GNSS signals. Also it effectively avoids disconnection dangerous when receivers are operated under complex electromagnetic environments such as communication base station and busy urban area.

### **RUGGEDIZED PROTECTION**

The light weight and small size HX-CSX601A antenna can lighten the loads of small unmanned vehicles, as well as a standard TNC female connector for easy integration. Its IP67 ruggedized design can protect it from dust and water.

### **KEY FEATURES**

- Support GPS, Glonass, Galileo, Beidou, QZSS, IRNSS, L-Band and SBAS signal reception
- Stable phase center guarantees the accuracy of positioning within millimeter-level
- Strong anti-interference ability to endure the harshest operating environments
- IP67 ruggedized protection

# Survey Antenna HX-CSX601A



### **PERFORMANCE**

1164-1300MHz

1520-1615MHz

**LNA** Gain

**Noise Figure** 

Output/Input VSWR

Signal Received	
GPS	L1/L2/L5/L-Band
GLONASS	L1/L2/L3
GALILEO	E1/E5a/E5b/E6
BDS	B1/B2/B3
QZSS	L1/L2/L3/E6
IRNSS	L5
SBAS	L1/L5
Nominal Impedance	50Ω
Polarization	RHCP
Axial Ratio	≼3dB
Gain at Zenith (90°)	

Operation Voltage	+3.3 to + 12VDC
Operation Current	45mA(maximum)
Group Delay Ripple	<5ns

### **MECHANICAL**

Dimensions	¢173.4×62.6mm
Connector	TNC female
Weight	≤500g
Mounting	BSW5/8''-11 screw, 12-14mm

### **ENVIRONMENTAL**

remperature	
Operating	-40°C to +85°C
Storage	-55°C to +85°C
Humidity	95% non-condensing
Water/Dust Resistance	IP67
Regulatory Compliance	NGS, CE, FCC, RoHS

For the most recent details of this product: http://en.harxon.com/products-detail.php?ProId=47

#### en.harxon.com

sales@harxon.com

9/F, Block B, Building D3, TCL International E City, N0.1001 Zhongshanyuan Road, Nanshan District, Shenzhen, China Tel: +86-755-26989948

Fax: +86-755-26989994

Version 2 Specifications subject to change without notice. ©2020 Harxon Corporation. All rights reserved. Printed in China December 2019

### Structure& Phase Center Drawing (mm)

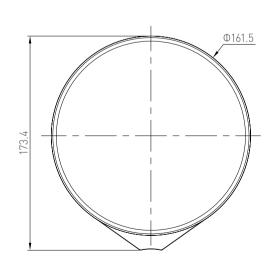
6dBi(maximum)

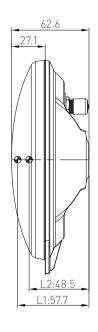
40dB(typical)

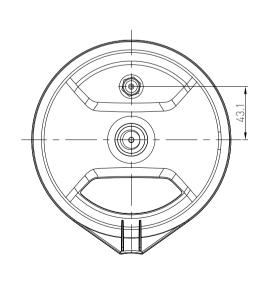
≤2dB

≤2.0

5.5dBi(maximum)







**TOP VIEW** 

SIDE VIEW

**BOTTOM VIEW** 

 $Undeclared\ tolerance: \pm 0.3 mm$